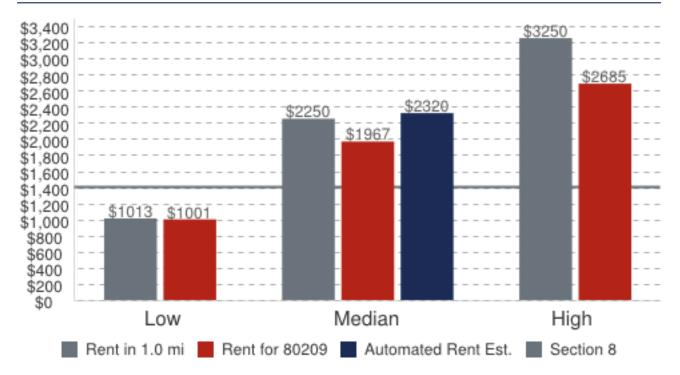


# Rental Market Intelligence: Advanced Report

## **Subject Property Information**

Subject Address	1 S Broadway	Subject Type	Single-Family Home
Subject City	Denver	Bedrooms	3 bdr
Subject State	CO	Baths	3.0 ba
Subject Zip	80209	Subject Sqft	2000 sqft
Radius Searched	1.0 mi	<b>Comparables Found</b>	60

#### **Rent Benchmarks**



#### **Rental Market Intelligence**

Automated Rent Estimate	\$2,320	Subject Size vs Comps	Larger than 39%
Confidence Score	91%	Est. Local Vacancy	3.7%
Low Radius Rent (10%)	\$1,013	MSA Vacancy	5.1%
Median Radius Rent	\$2,250	MSA Rental Saturation	37.0%
High Radius Rent (90%)	\$3,250	Area Rental Mkt. Strength	Strong
Section 8	\$1,409		

The Rental Market Intelligence estimates are based upon the subject property being in average condition and with average amenities. Property condition, amenities/upgrades/incentives & furnishings offered, preparation/cleaning time between tenants, marketing channels used to find tenants, and time of year for lease all play significant factors in the vacancy term.

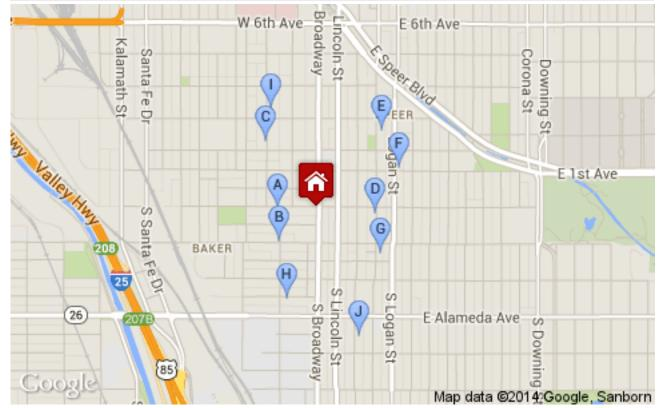


## **Rental Rate Trend Summary**

Туре	1 Month Change	3 Month Change	12 Month Change
Zip Code 80209	(\$-82)	(\$-241)	(\$-301)
City of Denver	(\$-60)	(\$-80)	\$6
Denver County	(\$-62)	(\$-87)	(\$-21)
State of Colorado	(\$-3)	(\$-9)	\$6

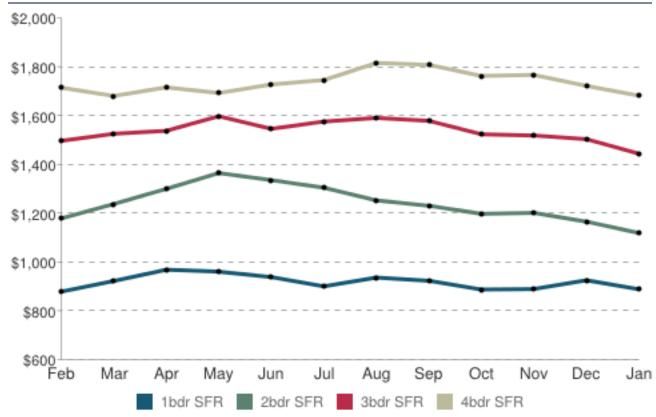
## **Subject Comparables**

#	Address	Туре	Beds	Asking Rent	Dist (Mi)
А	152 W Ellsworth Ave, Denver CO. 80223	SFR	3	\$1,700	0.13
В	95 S Bannock St, Denver CO. 80223	SFR	3	\$2,250	0.17
С	229 Bannock St, Denver CO. 80223	SFR	3	\$3,200	0.29
D	17 S Grant St, Denver CO. 80209	SFR	3	\$1,000	0.2
Е	244 Grant St, Denver CO. 80203	SFR	3	\$2,495	0.35
F	421 E 1st Ave, Denver CO. 80203	SFR	3	\$2,450	0.32
G	120 S Grant St, Denver CO. 80209	SFR	3	\$1,975	0.27
н	82 W Byers PI, Denver CO. 80223	SFR	3	\$710	0.33
I	328 Bannock St, Denver CO. 80223	SFR	3	\$1,945	0.37
J	354 S Sherman St, Denver CO. 80209	SFR	3	\$1,795	0.46





#### **Historical Rental Rates for Denver, CO**



## Median Housing Rental Rates in Denver, CO

Туре	Median Rent	Section 8	Avg Sqft	\$/Sqft
1 bdr Homes in Denver	\$888	\$742	790	\$1.12
1 bdr Multifamily in Denver	\$963	\$742	734	\$1.31
2 bdr Homes in Denver	\$1,118	\$960	1,044	\$1.07
2 bdr Multifamily in Denver	\$1,195	\$960	1,054	\$1.13
3 bdr Homes in Denver	\$1,443	\$1,409	1,605	\$0.9
3 bdr Multifamily in Denver	\$1,490	\$1,409	1,449	\$1.03
4 bdr Homes in Denver	\$1,681	\$1,633	2,149	\$0.78
4 bdr Multifamily in Denver	\$1,662	\$1,633	2,013	\$0.83

All information contained in this report is deemed reliable but provided on an "as is" basis without warranty of any kind, either expressed or implied, including but not limited to any representation of accuracy, timeliness, reliability or completeness.